

# **Contents:**

	 		0	0	0 (		0	0	0	0	0	0	0					0 0	0 0
Multi-Function				•	•	•	•								•			•	2
Managerial		•	•	•		•	•	•				•	•			•			6
Leather (Luxhide)				•							•	•	•		•				10
Mesh				•									•			•			22
Task				•			•				•		•	•	•	•	•		36
Stack & Guest				•							•	•	•	•	•	•		• •	40
Textiles				•								•	•			•	•		54
Seating at a Glance													•			•			56
Ergonomic Features				•		•					•	•	•	•	•	•	•		60
Warranty											•	•	•			•			61
Index			•	•	•	•	•		•		•	•	•	•	•	•	•		64

### Welcome to Offices To Go™

Offices To Go is proud to offer exceptional comfort and style while maintaining a value conscious approach to seating. Choose from MULTI-FUNCTION, TASK, MESH, MANAGERIAL, LEATHER (Luxhide) and STACK/GUEST seating to complete your office environment.

All Offices To Go chairs are manufactured exclusively in certified factories and have been tested to ensure compliance with all applicable industry standards. You can sit more comfortably knowing you have selected a quality product from Offices To Go!

Several Offices To Go chairs have scuff resistant arched molded bases with matching casters, impact resistant outer back shells, adjustable height arms and headrests.

All Offices To Go seating models come with easy to follow assembly instructions with detailed photographs. Product assembly is designed to be quick and simple.

Enjoy your new Offices To Go seating!

# **The Color Program**

All Offices To Go fabric chairs are stocked in QL10 Black patterned upholstery fabric. Most fabric chairs marked with a licon also available in other fabrics and colors (see page 54-55 for details). Offices To Go Luxhide\* chairs have soft Black (BL20) Luxhide\* seating surfaces made from bonded leather with matching mock leather trim. All Luxhide\* chairs marked with a licon are also available in other Luxhide\* colors at a nominal upcharge. A select number of chairs are upholstered in genuine leather. Mesh back chairs are featured and available exclusively in black mesh.

#### OTG11710

### **Multi-Function Chair with Arms**





- Stocked in durable, patterned Black fabric upholstery
- Pneumatic seat height adjustment
- Height and width adjustable arms
- Infinite seat tilt lock with tilt tension adjustment
- · Back angle adjustment
- Back height adjustment via internal ratchet
- · Forward tilt control
- Scuff resistant arched molded base with twin wheel carpet casters
- Dimensions: 24.5"D x 26"W x 42"H





Shown in QL10 Black (stocked)



Shown in QL11 Charcoal Grey (standard)

QL14

QL11 Charcoal Grey, QL14 Navy, QL16 Wine



#### **Textiles**

Stocked Textile



**QL10** Black

### **Ergonomic Features**





**CHAIR TILT** 



Standard Textiles

QL11

SEAT HEIGHT



**BACK HEIGHT** 



QL16

**BACK ANGLE** 



**ARM HEIGHT** 



Charcoal Grey, QL14 Navy and QL16 Wine.

WATERFALL



In addition to the stocked textile (QL10 Black), this chair can be upholstered

using any QUILT, PEBBLES, JENNY, TIME, SPRINKLE or SHARD fabric (see pages 54-55). An upcharge applies except for colors QL10 Black, QL11

PROPERLY CONTOURED CUSHIONS



WIDTH ADJUSTABLE ARMS



CENTER-TILT

### OTG11653

#### **Multi-Function Chair with Arms**





- Stocked in durable, patterned Black fabric upholstery
- Pneumatic seat height adjustment
- Height adjustable armrests with pivot feature
- · Infinite seat tilt lock with tilt tension adjustment
- · Back angle adjustment
- Forward tilt control
- Scuff resistant arched molded base with twin wheel carpet casters
- Dimensions: 25"D x 26.5"W x 39"H



Shown in QL11 Charcoal Grey (standard)







Shown in QL11 Charcoal Grey (standard)

#### **Textiles**

Stocked Textile



**QL10** Black

#### **Ergonomic Features**



TENSION **ADJUSTMENT** 



CHAIR TILT



SEAT HEIGHT

Standard Textiles

QL11

**BACK HEIGHT ADJUSTMENT** 

QL14

QL11 Charcoal Grey, QL14 Navy, QL16 Wine



QL16

**BACK ANGLE ADJUSTMENT** 





Charcoal Grey, QL14 Navy and QL16 Wine.

WATERFALL



In addition to the stocked textile (OL10 Black), this chair can be upholstered using any QUILT, PEBBLES, JENNY, TIME, SPRINKLE or SHARD fabric

(see pages 54-55). An upcharge applies except for colors QL10 Black, QL11

PROPERLY CONTOURED CUSHIONS



CENTER-TILT MOVEMENT

#### **OTG11613B**

#### **Multi-Function Chair with Arms**



- Durable, patterned Black fabric upholstery
- Pneumatic seat height adjustment
- Height adjustable armrests
- Infinite seat tilt lock with tilt tension adjustment
- Back angle adjustment
- Back height adjustment via internal ratchet
- Scuff resistant arched molded base with twin wheel carpet casters
- Dimensions: 24"D x 25.5"W x 39"H





QL10 Black



Shown in QL10 Black

#### **Textiles**

Stocked Textile





TENSION



**CHAIR TILT** 



**BACK HEIGHT** 



**BACK ANGLE** 





WATERFALL

PROPERLY CONTOURED CUSHIONS





## **OTG11631B Adjustable Ergonomic Chair**



- Durable, patterned Black fabric upholstery
- Pneumatic seat height adjustment
- Seat and back angle adjustments
- Height adjustable armrests
- Height adjustable lumbar support
- Scuff resistant arched molded base with twin wheel carpet casters
- Dimensions: 25"D x 25.5"W x 44"H



#### **Textiles**

Stocked Textile



QL10 Black



TENSION **ADJUSTMENT** 



CHAIR TILT



**SEAT HEIGHT** 



**BACK HEIGHT** 



**BACK ANGLE ADJUSTMENT** 

ARM HEIGHT

WATERFALL



PROPERLY CONTOURED CUSHIONS



CENTER-TILT MOVEMENT

#### **OTG11800B**

### **Mesh Fabric Managers Chair**



- Attractive, soft, Black breathable mesh fabric on back and seat
- Pneumatic seat height adjustment
- Height adjustable arms with polyurethane armrests
- Single position tilt lock with tilt tension adjustment
- Scuff resistant arched molded base with twin wheel carpet casters
- Dimensions: 23.5"D x 26.5"W x 35"H

## **NEW**

Please check for availability in your region.





#### **Textiles**

Stocked Textile



Black Mesh





TENSION ADJUSTMENT



### OTG11651 / OTG11652 **Tilter Chair with Arms**





- Stocked in durable, patterned Black fabric upholstery
- Pneumatic seat height adjustment
- Height adjustable armrests
- Single position tilt lock with tilt tension adjustment
- · Seat depth adjustment
- Scuff resistant arched molded base with twin wheel carpet
- OTG11651 Dimensions: 25"D x 24"W x 40"H
- OTG11652 Dimensions: 25.5"D x 26.5"W x 42.5"H







OTG11651 Shown in QL14 Navy (standard)

OTG11651 Shown in QL11 Charcoal Grey (standard)

#### **Textiles**

Stocked Textile



**QL10** Black

#### Standard Textiles







QL11 Charcoal Grey, QL14 Navy, QL16 Wine

In addition to the stocked textile (OL10 Black), this chair can be upholstered using any QUILT, PEBBLES, JENNY, TIME, SPRINKLE or SHARD fabric (see pages 54-55). An upcharge applies except for colors QL10 Black, QL11 Charcoal Grey, QL14 Navy and QL16 Wine.

#### **Ergonomic Features**



CHAIR TILT

SEAT HEIGHT





CUSHIONS

**CENTER-TILT** 

### **OTG11612B**

#### **Tilter Chair with Arms**



- Durable, patterned Black fabric upholstery
- Pneumatic seat height adjustment
- Height adjustable armrests
- Single position tilt lock with tilt tension adjustment
- Fixed back angle
- Scuff resistant arched molded base with twin wheel carpet
- Dimensions: 26"D x 26"W x 36"H









Shown in QL10 Black

#### **Textiles**

Stocked Textile





TENSION



CHAIR TILT



SEAT HEIGHT



ARM HEIGHT



WATERFALL



PROPERLY CONTOURED CUSHIONS



**CENTER-TILT** 



#### **OTG11615B**

#### **Tilter Chair with Arms**



- Durable, patterned Black fabric upholstery
- Pneumatic seat height adjustment
- Fixed height molded arms
- Single position tilt lock with tilt tension adjustment
- Scuff resistant arched molded base with twin wheel carpet
- Dimensions: 26.5"D x 24"W x 41"H



#### **Textiles**

Stocked Textile



QL10 Black

#### **Ergonomic Features**



TENSION



CHAIR TILT



SEAT HEIGHT

BL20



Stocked Textile for OTG11616B

BL20 Black (see page 20)

PROPERLY CONTOURED CUSHIONS





Luxhide version available as model OTG11616B. See page 20 for more information.

#### OTG11649B

#### Luxhide\* Executive Chair



- Attractive Black Luxhide\* upholstery with mock leather trim
- Pneumatic seat height adjustment with single position tilt lock
- Polished aluminum arms with upholstered armrests
- Tilt mechanism with tilt tension adjustment
- Polished aluminum base with scuff tips and twin wheel carpet
- Dimensions: 28.5"D x 28"W x 45.5"H





Shown in BL20 Black Luxhide\*



Shown in BL20 Black Luxhide\*

#### **Textiles**

Stocked Luxhide\*





TENSION



**CHAIR TILT** 



WATERFALL

PROPERLY CONTOURED CUSHIONS



**Leather (Luxhide) Seating** 



#### **OTG11648B**

### **Segmented Cushion Chair**



- Attractive Black Luxhide\* upholstery with mock leather trim
- Pneumatic seat height adjustment with single position tilt lock
- Chrome arms with upholstered armrests
- Swivel/tilt mechanism with tilt tension adjustment
- Chrome frame and base with twin wheel carpet casters
- Dimensions: 24.5"D x 24.5"W x 41"H







BL20 Black Luxhide\*

#### **Textiles**

Shown in

Stocked Luxhide\*

BL20 Black Luxhide\*



BL20 Black



TENSION **ADJUSTMENT** 



CHAIR TILT SEAT HEIGHT



WATERFALL

PROPERLY



**CENTER-TILT** CONTOURED CUSHIONS

#### OTG11633B

#### Luxhide\* Executive Chair



- Attractive Black Luxhide\* seating surfaces with mock leather trim and decorative white stitch detail
- Pneumatic seat height adjustment
- Polished aluminum arms with upholstered armrests
- Single position tilt lock with tilt tension adjustment
- Polished aluminum base with scuff tips and twin wheel carpet casters
- Dimensions: 31"D x 26"W x 43"H



#### **Textiles**

Shown in

Stocked Luxhide\*

BL20 Black Luxhide\*



### **Ergonomic Features**



TENSION



**CHAIR TILT** 



Shown in

BL20 Black Luxhide\*

WATERFALL







CONTOURED CUSHIONS





#### **OTG2787**

#### Luxhide\* Executive Chair





- Attractive Black Luxhide\* upholstery with mock leather trim
- Pneumatic seat height adjustment
- Attractive charcoal grey arms and base
- Fixed height molded arms with padded armrests
- Single position tilt lock with tilt tension adjustment
- Scuff resistant arched molded base with twin wheel carpet casters
- Dimensions: 28"D x 26.5"W x 44"H



#### **Textiles**

Stocked Luxhide\*



**BL20** Black

#### **Ergonomic Features**



**ADJUSTMENT** 



CHAIR TILT



SEAT HEIGHT

Available Luxhide\*

BL22



BL23

PROPERLY

BL24

BL22 Parchment, BL23 Saddle, BL24 Dark Brown, BL26 Burgundy, BL27 Charcoal

CONTOURED CUSHIONS

BL26

**CENTER-TILT** 

BL27

In addition to the stocked Luxhide\* (BL20 Black), this chair can be upholstered using other Luxhide\* colors (see pages 54-55). An upcharge applies.

#### **OTG11780B**

# Luxhide\* Executive Chair with Wood Arms and Base



- Attractive Black Luxhide\* upholstery with mock leather trim
- Pneumatic seat height adjustment
- Wood arms and wood capped base in Cordovan (CX) finish
- Padded armrests
- Single position tilt lock with tilt tension adjustment
- Integral headrest
- Dimensions: 29"D x 28"W x 44"H

### **NEW**

### Please check for availability in your region.



Shown in BL20 Black Luxhide\*



Shown in BL20 Black Luxhide\*



Shown in BL20 Black Luxhide\*

#### Textiles

Stocked Luxhide\*



**BL20** Black

#### **Ergonomic Features**



TENSION ADJUSTME



CHAIR TILT



**CX** Cordovan

Stocked Wood Finish

CX

ADJUSTMEN



PROPERLY CONTOURED CUSHIONS



CENTER-TILT MOVEMENT



Complimenting guest chair available as model OTG11770B. See page 41 for more information.



### **OTG11618B**

#### Luxhide\* Executive Chair



- Attractive Black Luxhide\* upholstery with mock leather trim
- Pneumatic seat height adjustment
- Fixed height molded arms with padded armrests
- Single position tilt lock with tilt tension adjustment
- · Integral headrest
- Scuff resistant molded base with twin wheel carpet casters
- Dimensions: 30"D x 25.5"W x 44.5"H







Shown in BL20 Black Luxhide\*

#### **Textiles**

Stocked Luxhide\*

BL20 Black Luxhide\*



BL20 Black



TENSION **ADJUSTMENT** 



CHAIR TILT



PROPERLY CONTOURED CUSHIONS

CENTER-TILT





Complimenting guest chairs available OTG2782 (above left) OTG3915B (above right). See pages 42, and 41 for more information.

### OTG2700 / OTG2701

#### Luxhide\* Executive Chair





- High back design (OTG2700)
- Mid back design (OTG2701)
- Attractive Black Luxhide\* upholstery with mock leather trim
- Pneumatic seat height adjustment
- Comfortable polyurethane "reverse curve" arms
- Single position tilt lock with tilt tension adjustment
- Scuff resistant arched molded base with twin wheel carpet casters
- OTG2700B Dimensions: 28"D x 27"W x 42"H
- OTG2701B Dimensions: 28"D x 27"W x 39"H





OTG2701B Shown in BL20 Black Luxhide\* (stocked)



OTG2701B Shown in BL20 Black Luxhide\* (stocked)

Luxhide\* colors (see pages 54-55). An upcharge applies.

BL23



BL27

#### **Textiles**

Stocked Luxhide\*



#### **Ergonomic Features**







Available Luxhide\*

BL22

SEAT HEIGHT



PROPERLY

CUSHIONS

BL22 Parchment, BL23 Saddle, BL24 Dark Brown, BL26 Burgundy, BL27 Charcoal

CONTOURED

CENTER-TILT



Complimenting guest chair available OTG2782. See page 42 for more information.



#### **OTG2788**

#### Luxhide\* Executive Chair





- Attractive Black Luxhide\* upholstery with mock leather trim
- Pneumatic seat height adjustment
- Black molded arms
- Single position tilt lock with tilt tension adjustment
- Scuff resistant arched molded base with twin wheel carpet
- Dimensions: 27.5"D x 25.5"W x 42"H



Shown in BL24 Dark Brown Luxhide\* (available)

BL27

Shown in BL20 Black Luxhide\* (stocked)

#### **Textiles**

Stocked Luxhide\*



**BL20** Black

### **Ergonomic Features**



TENSION **ADJUSTMENT** 



**CHAIR TILT** 



Available Luxhide\*

BL22

WATERFALL

Luxhide\* colors (see pages 54-55). An upcharge applies.

BL23



CONTOURED CUSHIONS

In addition to the stocked Luxhide\* (BL20 Black), this chair can be upholstered using other

BL24

BL22 Parchment, BL23 Saddle, BL24 Dark Brown, BL26 Burgundy, BL27 Charcoal



**CENTER-TILT** 

#### **OTG11730B**

#### Luxhide\* Executive Chair



- Attractive Black Luxhide\* upholstery with mock leather trim
- Pneumatic seat height adjustment with single position tilt lock
- Chrome arms
- Swivel tilt mechanism with tilt tension adjustment
- · Concealed frame with chrome base and twin wheel carpet
- Dimensions: 24.5"D x 22.5"W x 40"H

# **NEW**

### Please check for availability in your region.



Shown in BL20 Black Luxhide\*

#### **Textiles**

Stocked Luxhide\*





TENSION











CONTOURED CUSHIONS

**CENTER-TILT** 



### **OTG11617B** Luxhide\* Executive Chair



- Attractive Black Luxhide\* upholstery with mock leather trim
- Pneumatic seat height adjustment
- Fixed height molded arms with padded armrests
- Single position tilt lock with tilt tension adjustment
- Scuff resistant molded base with twin wheel carpet casters
- Dimensions: 27"D x 26"W x 42.5"H



#### **Textiles**

Stocked Luxhide\*



BL20 Black

#### **Ergonomic Features**



TENSION **ADJUSTMENT** 



CHAIR TILT



PROPERLY CONTOURED CUSHIONS



CENTER-TILT

officestogousa.com

#### **OTG11616B**

### Luxhide\* Managers Chair



- Attractive Black Luxhide\* upholstery with mock leather trim
- Pneumatic seat height adjustment
- Fixed height molded arms
- Single position tilt lock with tilt tension adjustment
- Scuff resistant molded base with twin wheel carpet casters
- Dimensions: 26.5"D x 24"W x 41"H







Shown in BL20 Black Luxhide\*

Stocked Textile for OTG11615B

QL10 Black (see page 9)

BL20 Black Luxhide\*

#### **Textiles**

Stocked Luxhide\*



#### **Ergonomic Features**



TENSION





QL10

SEAT HEIGHT



CENTER-TILT



Fabric version available as model OTG11615B. See page 9 for more information.



#### **OTG11668B**

#### **Mesh Executive Chair**



- Attractive, supportive breathable Black mesh back with mesh
- Pneumatic seat height adjustment with adjustable lumbar
- Height and width adjustable arms with slide and pivot feature
- Synchro knee tilt chair control with multi-position tilt lock and seat slider with tilt tension adjustments
- Scuff resistant arched molded base with twin wheel carpet casters
- Dimensions: 24.5"D x 27"W x 43"H





Black Mesh



Shown with Optional Headrest OTG11669

#### **Textiles**

Stocked Textile



**Black Mesh** 



TENSION



**CHAIR TILT** 



SEAT HEIGHT





**ARM HEIGHT** 



SYNCHRO-TILT MOVEMENT



WATERFALL



PROPERLY CONTOURED CUSHIONS



WIDTH ADJUSTABLE ARMS



ARM ROTATION

Offices To Go model OTG11668B provides a high degree of comfort and adjustability. The seat is manufactured with resilient high density foam padding that allows the user to remain comfortable throughout the work day. The mesh back allows air to freely move through it enhancing the comfort. There is an adjustable lumbar support that moves in and out as well as up and down. The chair adjusts for different size users through the pneumatic seat height adjustment and the seat slider which allows the seat to be moved forward or rearward to achieve the perfect amount of support for shorter or taller people.

The chair arms are fully adjustable. A button on the side of each arm allows the arms to move up and down. The arm caps rotate inward and can slide forward as well, helping to provide great support when keyboarding. The arms are even width adjustable, meaning that with the OTG11668B a user can position the arms and armrests exactly where they will provide the greatest comfort and support. All of these features allow the chair to be truly customized to the size and preferences of the user.

All OTG models, including this one, are tested in advance of coming to market, and also tested during and after production to make sure that they meet applicable industry standards, such as ANSI-BIFMA. We want to make sure the purchaser is happy with OTG seating now and in the future. As a result, OTG chairs are great investments both now and over their lifetime.



**The Built-in Lumbar support** can be adjusted up and down. Its sliding action allows the user to position the lumbar support at the most comfortable and supportive position. Simply grip the adjustment tabs and move the support to the optimal location.



**The Built-in Lumbar support** is also adjustable in and out. This feature allows the user to "dial in" the exact amount of support desired. The amount of support is easy to adjust and change. Simply grip the control arms and slide them to your desired position.



Width Adjustable Arms can be slid in or out by 1.5" allowing the armrests to be positioned exactly where the user wants them. Simply move the lever forward to release movement of the sliding arm.



**Depth Adjustable Arms** slide forward and rearward allowing the arm caps to be optimally located. They are constructed from a soft polyurethane material which provides comfort AND durability.



Height Adjustable Arms allow the user to position the arm caps exactly where they need to be. The arm height is easily changed through the use of a button under the outside edge of the arm cap.



Pivot Adjustable Arms swivel to the left and right to face toward a keyboard or mouse. Rotating the arm caps so they aim where needed may help to reduce Repetitive Strain Injuries (RSI's).





#### OTG11669

#### **Mesh Executive Chair Headrest**



- Chair headrest for model OTG11668B
- Headrest is adjustable for both angle and height
- Dimensions: 6.5"D x 12.5"W x 11"H

### OTG11690B / OTG11691B

#### **Mesh Executive Chair**



- Soft mesh fabric back with breathable mesh fabric seat
- Pneumatic seat height adjustment with adjustable lumbar support

- casters



OTG11691B Shown in Black Mesh

OTG11690B Shown in Black Mesh

Black Mesh

#### **Textiles**

Stocked Textile



**Ergonomic Features** 





### OTG2803

#### **Mesh Executive Chair**



- Attractive, supportive, breathable Black mesh back and mesh
- Pneumatic seat height adjustment
- Height adjustable arms
- Infinite seat tilt lock with tilt tension adjustment
- Back angle adjustment
- · Forward tilt control
- Adjustable lumbar height
- Scuff resistant high rise molded base with twin wheel carpet casters
- Dimensions: 27"D x 26"W x 39.5"H



#### **Textiles**

Stocked Textile



Black Mesh



TENSION

CHAIR TILT

**SEAT HEIGHT** 



#### **OTG11646B**

### **Mesh Back Managers Chair**



- Attractive, supportive, breathable Black mesh back and mesh
- Pneumatic seat height adjustment
- Height adjustable arms
- Synchro-tilt chair control with tilt tension adjustment
- Single position tilt lock
- Scuff resistant high rise molded base with twin wheel carpet

• Dimensions: 22.5"D x 24.25"W x 39"H



### **Textiles**

Shown in

Black Mesh

Stocked Textile



Black Mesh

#### **Ergonomic Features**



TENSION



CHAIR TILT



Shown in Black Mesh

SEAT HEIGHT





SYNCHRO-TILT MOVEMENT



WATERFALL



PROPERLY CONTOURED CUSHIONS

### **OTG11810B All Mesh Executive Chair**



- Attractive, supportive, breathable Black mesh back and mesh
- Pneumatic seat height adjustment
- · Height adjustable arms
- Single position tilt lock with tilt tension adjustment
- Scuff resistant arched molded base with twin wheel carpet casters and decorative accents
- Dimensions: 26"D x 26"W x 38"H



Please check for availability in your region.





Shown in

Black Mesh

Stocked Textile



Black Mesh



TENSION



CHAIR TILT



**SEAT HEIGHT** 



ARM HEIGHT



WATERFALL



CONTOURED CUSHIONS



#### OTG11692

### Luxhide\* Adjustable Mesh Back **Ergonomic Chair**





- Attractive, supportive breathable Black mesh back with mock leather surround and perforated Luxhide\* seat
- Pneumatic seat height adjustment
- · Height adjustable arms
- Single position tilt lock with tilt tension adjustment
- · Seat depth adjustment
- Scuff resistant arched molded base with twin wheel carpet
- Dimensions: 25"D x 24.5"W x 38"H



Shown in Black Mesh and BL20 Black Luxhide\*



Shown in Black Mesh and BL20 Black Luxhide\*



Black Mesh and BL20 Black Luxhide\*

#### **Textiles**

Stocked Textile



**Black Mesh** 

# **Ergonomic Features**



TENSION







**BL20** Black



Available Luxhide\*











BL22 Parchment, BL23 Saddle, BL24 Dark Brown, BL26 Burgundy, BL27 Charcoal

In addition to the stocked Luxhide\* (BL20 Black), either just the seat or the seat and back surround of this chair can be upholstered using other Luxhide\* colors (see pages 54-55). An upcharge applies.



SEAT HEIGHT



WATERFALL



PROPERLY CONTOURED **CUSHIONS** 



**CENTER-TILT** 



# OTG11790B

### **Mesh Back Managers Chair**



- Attractive, supportive, breathable Black mesh back and mesh fabric seat
- Pneumatic seat height adjustment
- Highly polished chrome arms with polyurethane armrests
- Knee tilt mechanism with multiple position tilt lock
- Polished aluminum base with twin wheel carpet casters
- Dimensions: 25"D x 23"W x 38.5"H

## **NEW**

### Please check for availability in your region.



#### **Textiles**

Shown in

Black Mesh

Stocked Textile



Black Mesh



TENSION ADJUSTMEN



CHAIR TILT



SEAT HEIGHT



WATERFALL



PROPERLY CONTOURED CUSHIONS



CENTER-TILT

#### **OTG11686B**

### **Mesh Back Managers Chair**





- Attractive, soft Black mesh fabric with breathable mesh fabric
- Pneumatic seat height adjustment
- · Height adjustable arms with polyurethane armrests
- Attractive titanium finish accents
- Synchro-tilt chair control with infinite position tilt lock
- Black scuff resistant tips on chair base with twin wheel carpet
- Dimensions: 24.5"D x 25.5"W x 36.5"H



In addition to the stocked textile (Black Mesh), this chair can be upholstered

using any QUILT, PEBBLES, JENNY, TIME, SPRINKLE or SHARD fabric (see pages 54-55). An upcharge applies except for colors QL10 Black,

QL11 Charcoal Grey, QL14 Navy and QL16 Wine.



Shown in All Black Mesh (stocked)



Shown in All Black Mesh (stocked)

QL11

Standard Textiles (seat only)



QL16

#### **Textiles**

Stocked Textile



**Black Mesh** 

#### **Ergonomic Features**



TENSION



**CHAIR TILT** 



QL10

SEAT HEIGHT



QL10 Black, QL11 Charcoal Grey, QL14 Navy, QL16 Wine



WATERFALL



CONTOURED CUSHIONS



CENTER-TILT

**Mesh Seating** 



Shown in Black Mesh and Quilt QL14 Navy Seat (standard)


Shown in Black Mesh and Quilt QL16 Wine Seat (standard)

#### **Textiles**

Stocked Textile



Black Mesh





TENSION **ADJUSTMENT** 



CHAIR TILT



QL10

Standard Textiles (seat only)

QL11

**SEAT HEIGHT** 



ARM HEIGHT

QL10 Black, QL11 Charcoal Grey, QL14 Navy, QL16 Wine



QL14

WATERFALL



QL16

CONTOURED



CENTER-TILT

In addition to the stocked textile (Black Mesh), this chair can be upholstered using any QUILT, PEBBLES, JENNY, TIME, SPRINKLE or SHARD fabric

(see pages 54-55). An upcharge applies except for colors QL10 Black,

QL11 Charcoal Grey, QL14 Navy and QL16 Wine.

#### **OTG11641B**

### **Mesh Back Managers Chair**



- Soft mesh back with breathable Black mesh fabric seat
- Pneumatic seat height adjustment
- Height adjustable arms
- Synchro tilt chair control with tilt tension adjustment
- Single position tilt lock
- Scuff resistant arched molded base with twin wheel carpet casters
- Dimensions: 23"D x 25"W x 43"H





Shown in Black Mesh



Shown in Black Mesh

#### **Textiles**

Stocked Textile



Black Mesh



TENSION ADJUSTME



CHAIR TILT



SEAT HEIGHT AR ADJUSTMENT AD



SYNCHRO-TILT MOVEMENT



WATERFALL SEAT EDGE



PROPERLY CONTOURED CUSHIONS



Fabric guest chair available as model OTG11643B. See page 45 for more information.

### **OTG11647B**

#### **Mesh Back Chair**



- · Soft mesh back with breathable Black mesh fabric seat
- Pneumatic seat height adjustment
- Height adjustable arms
- Synchro tilt chair control with tilt tension adjustment
- Single position tilt lock
- Scuff resistant arched molded base with twin wheel carpet
- Dimensions: 22"D x 24.5"W x 37"H



Shown in Black Mesh

#### **Textiles**

Stocked Textile



Black Mesh

#### **Ergonomic Features**



TENSION **ADJUSTMENT** 



CHAIR TILT



**SEAT HEIGHT** 







PROPERLY CONTOURED



Fabric guest chair available as model OTG11643B. See page 45 for more information.

#### OTG11657B

### **Mesh Back Managers Chair**



- Attractive, supportive breathable Black mesh back and mesh fabric seat
- Pneumatic seat height adjustment
- Highly polished chrome arms with padded armrests (armrests can be removed at user's discretion to achieve a fully polished look)
- Single position tilt lock with tilt tension adjustment
- Polished aluminum base with twin wheel carpet casters
- Dimensions: 23.5"D x 24"W x 41"H









Shown in Black Mesh

#### **Textiles**

Stocked Textile



Black Mesh



TENSION





**CHAIR TILT** 



### OTG11750B

### **Mesh Back Managers Chair**



- · Soft mesh back with breathable Black mesh fabric seat
- Pneumatic seat height adjustment
- Fixed arms with upholstered armrests
- Single position tilt lock with tilt tension adjustment
- Scuff resistant arched molded base with twin wheel carpet
- Dimensions: 24"D x 27"W x 40.5"H

## **NEW**

### Please check for availability in your region.



### **Textiles**

Stocked Textile



Black Mesh

### **Ergonomic Features**



TENSION



CHAIR TILT





PROPERLY

CONTOURED CUSHIONS

### OTG11642B

### **Mesh Back Task Chair - Armless**



- Soft mesh back with breathable Black mesh fabric seat
- Pneumatic seat height adjustment
- Armless design height adjustable arms are available
- Swivel task mechanism
- · Scuff resistant arched molded base with twin wheel carpet casters
- Dimensions: 20"D x 19"W x 37"H





Black Mesh



Shown in Black Mesh



### OTG11620

### **Adjustable Height Arm Kit**



## **Textiles**

Stocked Textile



**Black Mesh** 

### **Ergonomic Features**



**SEAT HEIGHT** 



WATERFALL



- Soft urethane height adjustable armrests in Black finish
- Kit includes height adjustable arms and all necessary hardware
- Designed exclusively for use on OTG11611B, OTG11642B and OTG11643B models
- Dimensions: 10"D x 3"W x 12"H



Shown in

QL10 Black

### **OTG11611B**

### **Armless Task Chair**



- Durable, textured Black fabric upholstery
- Pneumatic seat height adjustment
- · Seat depth adjustment
- Scuff resistant arched molded base with twin wheel carpet casters
- Dimensions: 25"D x 20"W x 36.5"H



### OTG11620

### **Adjustable Height Arm Kit**

- Soft urethane height adjustable armrests in Black finish
- Kit includes height adjustable arms and all necessary hardware
- Designed exclusively for use on OTG11611B, OTG11642B and OTG11643B models
- Dimensions: 10"D x 3"W x 12"H

### **Armless Task Chair**





- Stocked in durable, textured Black fabric upholstery
- Pneumatic seat height adjustment
- Seat depth adjustment
- Scuff resistant arched molded base with twin wheel carpet
- Dimensions: 25"D x 21"W x 38"H





Shown in QL16 Wine (standard)



Shown in QL11 Charcoal Grey (standard)

QL14

QL11 Charcoal Grey, QL14 Navy, QL16 Wine

QL16



Stocked Textile



QL10 Black

### **Ergonomic Features**





SEAT DEPTH



Standard Textiles

QL11

WATERFALL



PROPERLY CONTOURED **CUSHIONS** 

In addition to the stocked textile (QL10 Black), this chair can be upholstered using any QUILT, PEBBLES, JENNY, TIME, SPRINKLE or SHARD fabric (see pages 54-55). An upcharge applies except for colors QL10 Black, QL11 Charcoal Grey, QL14 Navy and QL16 Wine.



### **Armless Task Chair**





- Attractive, Black Leather pieced upholstery with mock leather trim
- Pneumatic seat height adjustment
- Thick, soft cushions for comfort
- Seat depth adjustment
- Hinged back
- Scuff resistant molded base with twin wheel carpet casters
- Dimensions: 22.5"D x 19"W x 34"H



### **Textiles**

### **Ergonomic Features**



SEAT HEIGHT ADJUSTMENT

SEAT DEPTH



### OTG11820B-CX / OTG11820B-TH

### **Wood Guest Chair**



- Beautiful, sophisticated wood frame design
- Attractive, soft Black Luxhide\* seat upholstery
- Choice of either Cordovan (CX) or Toffee (TH) finishes
- Packed one chair per carton
- Dimensions: 23"D x 23"W x 32.5"H



Please check for availability in your region.





Shown in CX Cordovan

### **Finishes**

Stocked Wood Finishes



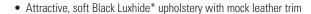
**TH** Toffee



### OTG11770B / OTG3915B

# Luxhide\* Guest Chair with Wood Accents / Luxhide\* Guest Chair





- Cordovan (CX) finished wood arms and legs (OTG11770B)
- Black epoxy powder coated steel frame with upholstered armrests (OTG3915B)
- OTG11770B Dimensions: 26"D x 24"W x 34.5"H
- OTG3915B Dimensions: 27"D x 24.5"W x 33.5"H



OTG11770B Shown in BL20 Black Luxhide\* with CX Cordovan wood frame

## **NEW** OTG11770B Please check for availability in your region.



OTG3915B Shown in BL20 Black Luxhide\* with Black steel frame

### **Textiles**

Stocked Luxhide\*



Stocked Wood Finish (OTG11770B)

CX

CX Cordovan

### Luxhide\* Guest Chair





- Mid back design stocked with soft Black Luxhide\* upholstery and mock leather trim
- Attractive sled base design
- Upholstered armrests
- Designed to coordinate with OTG2700 and OTG2701
- Dimensions: 25.5"D x 24.5"W x 36.5"H







### **Textiles**

Shown in

Stocked Luxhide\*



BL20 Black Luxhide\* (stocked)

Available Luxhide\* BL22 BL23 BL24 BL26 BL27 BL22 Parchment, BL23 Saddle, BL24 Dark Brown, BL26 Burgundy, BL27 Charcoal

In addition to the stocked Luxhide\* (BL20 Black), this chair can be upholstered using other Luxhide\* colors (see pages 54-55). An upcharge applies.

### **Occasional Chair with Arms**





- Stocked in durable, patterned Black fabric upholstery
- Black epoxy powder coated frame
- Black molded frame
- Does not stack
- 1 chair per carton
- Dimensions: 23.75"D x 22.5"W x 34.5"H






**Textiles** 

Stocked Textile



QL10 Black

Standard Textiles



QL11 Charcoal Grey, QL14 Navy, QL16 Wine

QL16

In addition to the stocked textile (OL10 Black), this chair can be upholstered using any QUILT, PEBBLES, JENNY, TIME, SPRINKLE or SHARD fabric (see pages 54-55). An upcharge applies except for colors QL10 Black, QL11 Charcoal Grey, QL14 Navy and QL16 Wine.

### **OTG11740B**

### **Occasional Chair with Arms**

- Perforated high style plastic back with breathable Black mesh fabric seat
- Molded armrests
- Oval tube chrome frame
- Can be nested up to five chairs if desired
- 2 chairs per carton (priced each)
- Not UPS-able
- Dimensions: 22.5"D x 24.5"W x 34"H

## **NEW**

Please check for availability in your region.



Shown in Black Plastic Back with Black Mesh Fabric Seat Shown in Black Plastic Back with Black Mesh Fabric Seat Shown in Black Plastic Back with Black Mesh Fabric Seat

### **Textiles**

Stocked Textile



**BK** Black Plastic



## OTG11643B Mesh Guest Chair



- Attractive, supportive breathable Black mesh back and mesh fabric seat
- Cantilever base
- Dimensions: 22"D x 19"W x 38"H



### **Textiles**

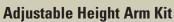
Stocked Textile



Black Mesh



# OTG11620





- Soft urethane height adjustable armrests in Black finish
- Kit includes height adjustable arms and all necessary hardware
- Designed exclusively for use on OTG11611B, OTG11642B and OTG11643B models
- Dimensions: 10"D x 3"W x 12"H

### **OTG11760B**

### **Mesh Back Guest Chair**



- Attractive, supportive breathable Black mesh fabric back and mesh fabric seat
- Molded armrests
- Four leg design
- 1 chair per carton
- Dimensions: 23.5"D x 23.5"W x 34"H

## **NEW**

Please check for availability in your region.





### **Textiles**

Stocked Textile



### **Armless Stack Chair**





- Impact resistant Black plastic seat & back
- Chrome steel frame
- Can be stacked 8 high
- 2 chairs per carton (priced each)
- Not UPS-able
- Dolly available OTG11701
- Dimensions: 22.5"D x 22"W x 31"H





### **Textiles**

Stocked Color

ВК

**BK** Black Plastic



OTG11700 Shown with Optional Dolly OTG11701.

### OTG11703 / OTG11704

### Stack Chair / Armless Stack Chair





- Stocked in durable, patterned Black fabric upholstery
- Black epoxy powder coated frame
- Can be stacked up to 8 high on optional dolly
- 2 chairs per carton (priced each)
- Dolly available OTG11706
- Dimensions (OTG11703): 23"D x 21.5"W x 30.5"H
- Dimensions (OTG11704): 23"D x 21.5"W x 30.5"H





OTG11704 Shown in QL10 Black (stocked)

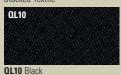


OTG11704 Shown in QL10 Black (stocked)


OTG11703 Shown in QL14 Navy (standard)

### **Textiles**

Stocked Textile



Standard Textiles





QL11 Charcoal Grey, QL14 Navy, QL16 Wine

In addition to the stocked textile (QL10 Black), this chair can be upholstered using any QUILT, PEBBLES, JENNY, TIME, SPRINKLE or SHARD fabric (see pages 54-55). An upcharge applies except for colors QL10 Black, QL11 Charcoal Grey, QL14 Navy and QL16 Wine.



OTG11706



# OTG1210 / OTG1211 Stack Chair / Armless Stack Chair



- Impact resistant Black plastic seat and back
- Chrome steel frame
- Can be stacked 5 high
- Four chairs per carton
- OTG1210 is Not UPS-able
- Dimensions (OTG1210): 21"D x 21.5"W x 31.5"H
- Dimensions (OTG1211): 21"D x 18"W x 31.5"H

## **NEW**

Please check for availability in your region.



### **Textiles**

Stocked Color

ВК

**BK** Black Plastic

### **Armless Stack Chair**





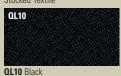
- Stocked in durable, patterned Black fabric upholstery
- Tubular chrome frame
- Arm chair can be stacked 10 high with or without dolly
- 2 chairs per carton
- Weight capacity is 200 lbs.
- Dolly available OTG11698
- Dimensions: 23.5"D x 18.5"W x 30"H






Shown in

Stocked Textile



QL11 Charcoal Grey (standard)

Standard Textiles





QL11 Charcoal Grey, QL14 Navy, QL16 Wine

In addition to the stocked textile (QL10 Black), this chair can be upholstered using any QUILT, PEBBLES, JENNY, TIME, SPRINKLE or SHARD fabric (see pages 54-55). An upcharge applies except for colors QL10 Black, QL11 Charcoal Grey, QL14 Navy and QL16 Wine.



OTG11697 Shown with Optional Dolly OTG11698

# Shown in

### **OTG2748**

### **Armless Stack Chair**





- Stocked in durable, patterned Black fabric upholstery
- Black epoxy powder coated frame
- Can be stacked 5 high on the floor or 5 high on optional dolly
- Dolly available OTG2749
- 1 chair per carton
- Dimensions: 22.5"D x 19.5"W x 32"H



### **Textiles**

Stocked Textile

QL16 Wine (standard)



Standard Textiles
QL11





QL11 Charcoal Grey, QL14 Navy, QL16 Wine

In addition to the stocked textile (QL10 Black), this chair can be upholstered using any QUILT, PEBBLES, JENNY, TIME, SPRINKLE or SHARD fabric (see pages 54-55). An upcharge applies except for colors QL10 Black, QL11 Charcoal Grey, QL14 Navy and QL16 Wine.

### **Stack Chair**





- Stocked in durable, patterned Black fabric upholstery
- Black epoxy powder coated frame
- Floor and stacking bumpers included
- · Can be stacked 10 high
- 2 chairs per carton
- Not UPS-able
- Dolly available OTG11705
- Dimensions: 22.5"D x 17.5"W x 33.5"H



Shown in QL10 Black (stocked)



Shown in QL11 Charcoal Grey (standard)



Shown in QL15 Marine (available at an upcharge)

### **Textiles**

Stocked Textile



Standard Textiles QL14 QL11





QL11 Charcoal Grey, QL14 Navy, QL16 Wine, 70 Black Vinyl

In addition to the stocked textile (QL10 Black), this chair can be upholstered using any QUILT, PEBBLES, JENNY, TIME, SPRINKLE or SHARD fabric (see pages 54-55). An upcharge applies except for colors QL10 Black, QL11 Charcoal Grey, QL14 Navy and QL16 Wine.



OTG11934 Shown with Optional Dolly OTG11705



### **Armless Stack Chair**





- Durable, Black vinyl upholstery
- Square upholstery tube chrome frame
- Black tube inserts
- Can be stacked 10 high
- 2 chairs per carton
- Weight capacity is 200 lbs.
- Not UPS-able
- Dolly available OTG11695
- Dimensions: 22"D x 19"W x 33"H



### **Textiles**

Stocked Textile



Available Textile

QL10

QL10

QL10 Black


# **Special Order mextile Program**

### **QUILT** 100% Polyester



QL10 Black (stocked on all fabric chairs), QL11 Charcoal (standard on many fabric chairs), QL12 Violet, QL13 Poppy, QL14 Navy (standard on many fabric chairs), QL15 Marine, QL16 Wine (standard on many fabric chairs), QL17 Mint, QL18 Forest, QL19 Silver

### **PEBBLES** 100% Polypropylene



PB01 Clay, PB02 Fawn, PB03 Sea Side, PB04 Stone, PB05 Marine, PB06 Atrium, PB07 Rhapsody, PB08 Ocean, PB09 Asphalt

### **JENNY** 100% Polyester



JN01 Midnite, JN02 Ebony, JN03 Slate, JN04 Russet, JN05 Canyon, JN06 Teal, JN07 Vermilion, JN08 Admiral, JN09 Spruce, JN11 Charcoal

### SPRINKLE 68% Olefin, 32% Polyester



**S101** Cabernet, **S102** Plum, **S103** Barley, **S104** Copper, **S106** Sapphire, **S107** Jade, **S108** Stone, **S109** Cobalt, **S110** Black, **S111** Graphite

In addition to the QL10 Black stocked textile on fabric chairs, all can be upholstered using any of the fabric selections shown. An upcharge applies except for colors QL10 Black, QL11 Charcoal Grey, QL14 Navy and QL16 Wine (and 70 Black Vinyl on selected chairs) except OTG11693 and OTG11694.

### SHARD 62% Polyester, 38% Olefin



SH11 Garnet, SH12 Bullion, SH13 Lagoon, SH14 Cypress, SH15 Java, SH16 Tempest, SH17 Arctic, SH18 Carbon

In addition to the BL20 Black stocked textile on Luxhide\* chairs, all can be upholstered using any of the Luxhide\* selections shown (except OTG11655). A \$45 list upcharge applies.

### **LUXHIDE\***



BL20 Black (stocked on many leather chairs), BL22 Parchment, BL23 Saddle, BL24 Dark Brown, BL26 Burgundy, BL27 Charcoal

### **WOOD SEATING FINISHES**





**TIME** 54% Polyester, 46% Polypropylene



T601 Leaf, T602 Picante, T603 Bamboo, T604 Fudge, T605 Aqua, T606 Sky, T607 Atmosphere, T608 Bordeaux, T609 Steel, T610 Midnight

### **MESH, VINYL**



### **CARE & CLEANING**

**Fabrics:** To extend the life of your seating upholstered in fabric, regularly dust the chair to prevent airborne particles from penetrating the fabric surface. For light soiling, use a damp cloth and blot the spot with very slight pressure, taking care never to soak the fabric. Dry with a clean cloth by blotting - never rub fabric. More intense stains can be treated the same way, but with a mild detergent.

**Luxhide**: For regular cleaning, simply use a soft, damp cloth, taking care not to soak the Luxhide. For more thorough treatment, soak a soft cloth in mild soap solution and wipe surface in a light circular motion. Repeat with clean water. Allow to dry and polish with a soft dry cloth. Do not use detergents, aerosol sprays or other polishes.

Always test fabric first in an unseen area before using any cleaning method.

Seating textiles shown are for reference only. While color consistency and quality are controlled to the highest standards, color may vary from samples shown.

For actual finish samples, please contact your local sales representative.

# Seating at a Glance.

### **Multi-Function Seating**



### **Managerial Seating**



### **Luxhide Seating**



**Luxhide Seating** 



# Seating at a Glance.

### **Luxhide Seating**



### **Mesh Seating**



### **Mesh Seating**





# Seating at a Glance.

### **Task Seating**



**Stack & Guest Seating** 



**Stack & Guest Seating** 



**Stack & Guest Seating** 



**Special Order** The following chairs are available as special order from Toronto. Please inquire with your local sales representative for more information. Standard factory lead time applies.

### **Luxhide Seating**



OTG11676 - Tilter

### **Mesh Seating**










**Stack & Guest Seating** 





# **Ergonomic Features**

Maximizing your Ergonomic Seating:

Every Offices To Go chair is built with features that are ergonomically designed to promote good posture and provide maximum comfort. While fully supporting your body, these features should also allow you to adjust your chair to fit you.

Always select a chair that is designed for the type of work you perform and make certain the chair is comfortable for the length of time spent using it. Ensure that the seat and back cushions are contoured to fit your body, which will help eliminate pressure points. An ergonomically designed chair should allow changing postures easily.

As you work, reposition yourself throughout the day to reduce strain and stress on specific muscle groups. If you change job functions, adjust your chair to fit the new task.

Proper ergonomic seating should help eliminate many of the work related injuries that result from poor posture and poorly designed chairs.

## **Seating Warranty**

Offices To Go warrants its products to be free from defects in material and workmanship subject to the limitations below. This warranty is made by Offices to Go only to original end user customers acquiring the product directly from authorized Offices To Go dealers. The customer's sole remedy under this warranty is limited to repair or replacement at Offices To Go's option. Consent from Offices To Go must be obtained before any warranty work is performed. This warranty shall not apply to any products which must be replaced due to normal wear and tear, negligence, abuse or "accident", shipping damage or product use other than in accordance with written instructions or warnings. It will also not apply when product has been modified or altered, repaired or refurbished by someone other than Offices To Go. This warranty does not cover the cost of transportation or labor. Offices To Go can make no warranty that any of its products are suitable for any particular purpose and can make no other warranties, expressed or implied. In no event shall Offices To Go be liable in either tort or contract for any loss or direct, special, incidental, consequential or exemplary damages.

This warranty is not valid if the products are used for rental purposes.

Under this warranty, claims must be made within the following periods from the original date of purchase: (a) non-moving parts are warranted for five years; (b) gas cylinders, mechanisms and other moving parts are warranted for two years; and (c) upholstery materials and foam are warranted for two years.

Warranty is based on an eight hour, single shift work day for users weighing up to 250 pounds.

NOTE: Select light duty stacking chairs; OTG11693, OTG11694, OTG11696, and OTG11697, are warranted for users weighing up to 200 pounds.



## Offices To Go Wood Veneer & Superior Laminate Desking

### **Wood Veneer Desking - Ventnor and Margate**

- Hand selected veneers accented with solid wood fluted edges (Ventnor) or solid wood radius edges (Margate)
- Finished in a rich satin gloss Cordovan or Toffee (Ventnor only) finish
- Worksurfaces feature a nine step finishing process with a Polyester top coat finish
- Drawer interiors are constructed of a multi-ply wood veneer
- Metal brackets are included for additional strength and rigidity.



Ventnor Finishes

Cordovan (CCH)

Toffee (TCH)

Margate Finish



Cordovan (CQI)

## Handles



Ventnor Shown in Toffee Wood Veneer (TCH)

Satin Nickel handles are standard on all filing and storage components

### Grommets



Grommets are standard on desks, returns, bridges, credenzas, extended corners and hutches.

### Margate Edge



Solid wood radius edges finished in a rich satin gloss Cordovan finish.

### Ventnor Edge



Solid wood fluted edges finished in either a rich satin gloss Toffee (shown) or Cordovan finish.

# completes any office environment and within any budget.

### **Superior Laminate Desking**

- Matching 3mm PVC "Super Edge" on all edges
- Top quality full extension ball bearing slides on file drawers.
- Grommets are standard on desks, returns, bridges, credenzas, extended corners and hutches



Shown in American Dark Cherry (ADC)

Laminate Edge Details and Finishes



American Mahogany (AML)

American Cherry (ACL)



American Dark Cherry (ADC)

### Grommets



Grommets are standard on desks, returns, bridges, credenzas, extended corners and hutches.


# **Numerical Index:**

OTG1210	49	OTG11611B	37	OTG11648B	11
OTG1211	49	OTG11612B	8	OTG11649B	10
OTG2700	16	OTG11613B	4	OTG11650	38
OTG2701	16	OTG11615B	9, 20	OTG11651	7
OTG2747	59	OTG11616B	9, 20	OTG11652	7
OTG2748	51	OTG11617B	19	OTG11653	3
OTG2782	15, 16, 42	OTG11618B	15	OTG11655	39
OTG2787	13	OTG11631B	5	OTG11657B	34
OTG2788	17	OTG11633B	12	OTG11668B	22-23
OTG2801	59	OTG11641B	32	OTG11675	21
OTG2803	25	OTG11642B	36	OTG11676	59
OTG2804	59	OTG11643B	45	OTG11677	59
OTG2806	59	OTG11646B	26	OTG11686B	30-31
OTG3915B	15, 41	OTG11647B	33	OTG11690B	24

# **Numerical Index:**

	24
OTG11692	28
OTG11693	59
OTG11694	53
OTO11COC	
OTG11697	50
OTG11699	59
OTG11700	47
OTG11702	59
01011/03	48
OTG11704	48
OTG11710	2
OTG11720	43
OTG11730B	18

OTG11740B	0	0	0		0	0		0	.4
OTG11750B				. 9	• <del>?</del>	•		•	.3
OTG11760B	• •	0		•	•	•		0	.4
OTG11770B				•	•		•	0	4
OTG11780B	0 0		0.	•				•	.1
OTG11790B				•		•	•	•	.2
OTG11800B	·····	0	,			•		•	•
OTG11810B			•	.e.	• ¢	•	.0.	• ø.	.2
OTG11820B				•	:	•			.4
OTG11934							•	•	.5



### Offices To $\mathbf{Go}^{\mathsf{TM}}$ displays in GLOBAL showrooms:

Marlton, New Jersey Cleveland, Ohio Elkridge, Maryland Kansas City, Missouri Phoenix, Arizona St. Louis, Missouri Dallas, Texas Fremont, California Leetsdale, Pennsylvania San Antonio, Texas Tampa, Florida Andover, Massachusetts Charlotte, North Carolina Denver, Colorado Ft. Lauderdale, Florida Santa Fe Springs, California Minneapolis, Minnesota Glendale Heights, Illinois Chicago, Illinois Detroit, Michigan New Orleans, Louisiana Seattle, Washington

Houston, Texas Additional product available for presentation in many of GLOBAL's 30 showrooms throughout the United States. Please inquire with your local representative.

Offices To Go - U.S.A.

Cincinnati, Ohio

17 West Stow Road P.O. Box 562 Marlton, New Jersey U.S.A. 08053 Tel (856) 596-3390 (800) 220-1900 Fax (856) 596-5684

Duluth, Georgia

Visit us on the World Wide Web at www.officestogousa.com

New York, New York

Sunrise, Florida

Offices throughout Canada and the United States. A Division of Global - The Total Office Visit the Global website at www.globaltotaloffice.com